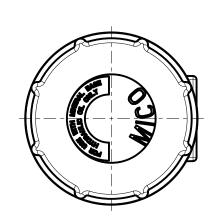
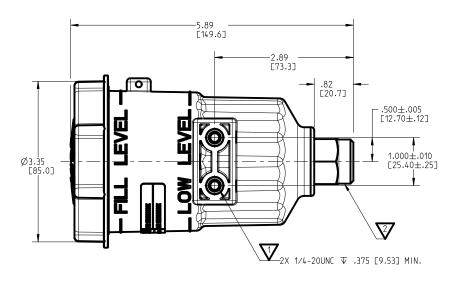
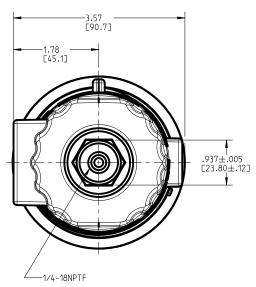
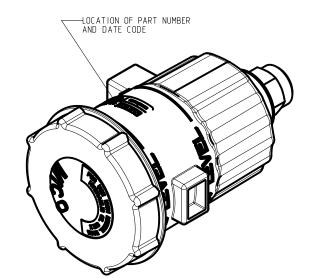
DRAWING NUMBER 20-920-514 R001362









## **NOTES**:

- 1) FOR USE WITH MINERAL BASE HYDRAULIC OIL ONLY.
  2) DIMENSIONS MAY VARY BETWEEN UNITS AND ARE FOR REFERENCE PURPOSES ONLY.
  MILLIMETER VALUES MAY NOT BE AN EXACT CONVERSION OF INCH VALUES.
- 3) 17 INSTALLATION OF RESERVOIR REQUIRES 1/4-20 UNC THREADED SCREWS
  - AND RECOMMENDED TORQUE IS 72-84 LBIN [8.1-9.5 Nm]
- 4) 27 FITTING DOES NOT CONTAIN ANY HEXAVALANT CHROMIUM.
- 5) RESERVOIR CAPACITY 14.54 CUIN.

**INCH** [MILLIMETER]



COMPONENT AND SYSTEM RECOMMENDATIONS MADE BY MICO, INC. ARE BASED ON INFORMATION SUPPLIED BY POTENTIAL USER AND/OR SYSTEM DESIGNER. THE POTENTIAL USER AND/OR DESIGNER MUST MAKE FINAL ACCEPTANCE AND APPROVAL OF COMPONENTS AND SYSTEM AFTER TESTING PERFORMANCE ON AN ACTUAL APPLICATION FOR WHICH SYSTEM WAS DESIGNED.

MICO, INC. CLAIMS PROPRIETARY RIGHTS TO THE MATERIAL DISCLOSED IN THIS DOCUMENT. THIS DOCUMENT IS PROVIDED IN CONFIDENCE AND MAY NOT BE REPRODUCED OR DISCLOSED WITHOUT WRITTEN PERMISSION FROM MICO, INC. COPYRIGHT MICO, INC. ALL RIGHTS RESERVED

п						
1	SCALE 0.500	TITLE	ITLE RESERVOIR			
	DWN JJH 2017-03-01	APVD PROD ENGRG DPD 2017-05-09	SIZE	DRAWING NUMBER	REV	
	X NO	APVD ENGRG BSW 2017-03-15	А	20-920-514 CUSTOMER COPY	1 1	